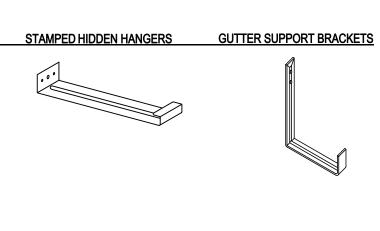
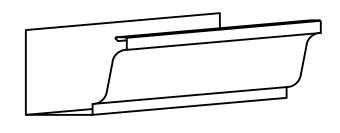
# **K-STYLE GUTTER**

SPLICE PLATES

INTERNAL SPLICE PLATE

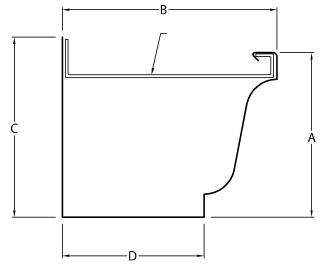
## + ACCESSORIES







**END CAPS** 



SIZE:	A	В	С	D
5"	313/32"	5"	313/16"	31/4"
6"	4½"	6"	5"	37/8"
7"	5%"	7"	51/8"	45/8"
8"	6"	8"	61/8"	5%"
9"	7½"	9"	8"	63/4"
10"	81/2"	10"	9"	73/4"
11"	91/2"	11"	10"	83/4"

#### MATERIAL:

24GA STEEL 26GA STEEL .032 ALUMINUM



COLOR:

#### **B**NOTES:

- ① Subject to mininum requirments
- 2 Custom lengths available

### **XQUANTITIES:**

- \_LINEAL FEET@ 10'-0"" LENGTHS 2
- LINEAL FEET@ 20'-0" LENGTHS 1 2
  - \_OUTSIDE MITERS@ 90°
  - \_INSIDE MITERS@ 90°
  - \_ENDCAPS: RIGHT \_\_\_\_\_ LEFT \_\_\_
- \_SPLICE PLATES
- EXPANSION JOINTS
- \_HIDDEN HANGERS
- GUTTER SUPPORT BRACKETS

#### RINT APPROVED BY:

(SIGNATURE)

A SIGNED PRINT APPROVAL SIGNIFIES A CUSTOMER HAS VERIFIED ALL DIMENSIONS, SIZES, QUANTITIES, AND MATERIAL TYPES.

FABRICATION WILL PROCEED ONLY AFTER RECEIPT OF SIGNED PRINT APPROVAL



https://store.gulfcoastsupply.com/

Telephone: 352-498-0778